Gullett Elementary School



Educational Suitability and Facility Condition Assessments -2021



Facility Summary

Gullett Elementary School serves an enrollment of approximately 525 students in north central Austin. It was built in 1957 and consists of approximately 41,000 square feet. Gullett Elementary is a neighborhood school and serves pre-K through fifth grade. The gardens, mature trees, pond and outdoor learning areas are huge assets to the school. These spaces highlight the mission of teaching students about gardening, animals and sustainability. The site has old-growth live oak trees that are a stately presence on the campus and provide shade in many of the courtyard spaces.

Building Address: 6310 Treadwell Blvd Austin, TX 78757

Building Square Footage: 41,000 SF Site Acreage: 13 Acres Date of First Construction: 1957

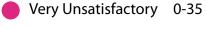
Student Demographics:

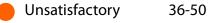
Demographic	Percentage
African American	1.3%
Hispanic	15.1%
White	73.4%
American Indian	0.0%
Asian	3.3%
Pacific Islander	0.0%
Two or More Races	6.9%
Economically Disadvantaged	10.0%
English Language Learners	2.1%
Special Education	12.3%
Enrollment	522

Educational Suitability Assessment Score:

– – District ElementarySchool's ESA Average: 64

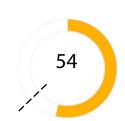






Facility Condition Assessment Score:

– – District Elementary School's FCA Average: 62



Questions/Comments? Email: Assessments@perkinswill.com

Gullett Elementary School



Educational Suitability and Facility Condition Assessments -2021

The ESA evaluates how well a facility supports teaching and learning using the district's Educational Specifications as the standard. It includes items such as the exterior, general building, security, controllability of lighting, furniture, academic and administrative spaces, and technology.

The FCA evaluates the physical condition of a facility to measure what systems are broken, aging, etc. This includes items such as roofing, heating and air conditioning, plumbing, electrical, site drainage, and parking.

Both assessments incorporate data, staff interviews, facility walk-throughs, cost-estimating, and analysis.

ESA Score:

District Elementary School's ESA Average: 64



General Building

1 - Exterior 2 - Outdoor Learning and Activity 3 - General Building

4 - Security

5 - Environmental Quality

6 - Controllability of Systems

7 - Furniture, Fixtures, Equipment



Campus-wide

1 - Exterior Architecture

FCA Score:

Elementary

School's FCA

Average: 62

District

2 - Interior Architecture

3 - Structural

4 - Mechanical / HVAC

5 - Electrical

6 - Plumbing

7 - Site / Civil

8 - Crawlspace





Academics

8 - Academics & Learning 9 - Visual and Performing Arts

10 - PE and Wellness

12 - Media Resources

13 - Technology

11 - Food Service

14 - Administration Spaces













Very Unsatisfactory 0-35

Unsatisfactory 36-50

Average 51-65 Satisfactory 66-80

Very Satisfactory 81-100

> Questions/Comments? Email: Assessments@perkinswill.com