# **Boone Elementary School**



## Educational Suitability and Facility Condition Assessments - 2021



### **Facility Summary**

Boone Elementary School, serving an enrollment of approximately 525 students in southwest Austin, is known for its pre-K program and arts-enriched curriculum and focuses on the needs of the individual learner. The school was built in 1986 on a 12-acre site with plenty of outdoor space. The one-story building contains three primary wings that maximize natural daylight in every studio. While some learning areas are designed as learning neighborhoods, others are more traditional corridors with studios on each **Building Address:** 8101 Croftwood Drive Austin, TX 78749

Building Square Footage: 73,100 SF Site Acreage: 12 Acres Date of First Construction: 1986

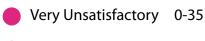
#### **Student Demographics:**

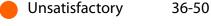
Demographic	Percentage
African American	4.3%
Hispanic	45.9%
White	39.5%
American Indian	0.2%
Asian	3.7%
Pacific Islander	0.0%
Two or More Races	6.4%
Economically Disadvantaged	38.6%
English Language Learners	9.7%
Special Education	13.4%
Enrollment	516

### **Educational Suitability Assessment Score:**

--- District Elementary School's ESA Average: 64









66-80

### **Facility Condition Assessment Score:**

--- District Elementary School's FCA Average: 62



Questions/Comments? Email: Assessments@perkinswill.com

# **Boone Elementary School**



## Educational Suitability and Facility Condition Assessments - 2021

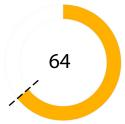
The ESA evaluates how well a facility supports teaching and learning using the district's Educational Specifications as the standard. It includes items such as the exterior, general building, security, controllability of lighting, furniture, academic and administrative spaces, and technology.

The FCA evaluates the physical condition of a facility to measure what systems are broken, aging, etc. This includes items such as roofing, heating and air conditioning, plumbing, electrical, site drainage, and parking.

Both assessments incorporate data, staff interviews, facility walk-throughs, cost-estimating, and analysis.

#### **ESA Score:**

District Elementary School's ESA Average: 64



### General Building

1 - Exterior 2 - Outdoor Learning and Activity 3 - General Building

4 - Security

5 - Environmental Quality

6 - Controllability of Systems

7 - Furniture, Fixtures, Equipment

# **FCA Score:**

District Elementary School's FCA Average: 62



### Campus-wide

1 - Exterior Architecture

2 - Interior Architecture

3 - Structural

4 - Mechanical / HVAC

5 - Electrical

6 - Plumbing

7 - Site / Civil

8 - Crawlspace





### **Academics**

8 - Academics & Learning

9 - Visual and Performing Arts

10 - PE and Wellness

11 - Food Service

12 - Media Resources

13 - Technology

14 - Administration Spaces

Very Unsatisfactory 0-35

Unsatisfactory 36-50 Average 51-65

Satisfactory 66-80

Very Satisfactory 81-100

> Questions/Comments? Email: Assessments@perkinswill.com