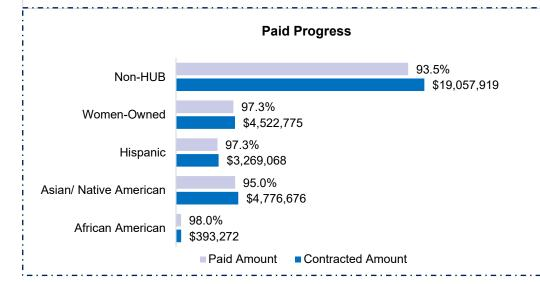
## 2013 BOND PROGRAM - ARCHITECT/ ENGINEERING: THROUGH MARCH 2021

Category	Contracted Amount (\$)	HUB % Contracted	Paid Amount (\$)	Paid Progress	Paid Participation	HUB Goal
African American	393,272	1.2%	385,597	98.0%	1.3%	1.9%
Asian/Native American	4,776,676	14.9%	4,535,801	95.0%	15.0%	7.4%
Hispanic	3,269,068	10.2%	3,181,240	97.3%	10.5%	9.4%
Women-Owned	4,522,775	14.1%	4,402,015	97.3%	14.5%	9.8%
HUB Total	12,961,791	40.4%	12,504,652	96.5%	41.2%	28.5%
Non-HUB	19,057,919	59.5%	17,817,735	93.5%		
Total	32,019,710		30,322,387	94.7%		

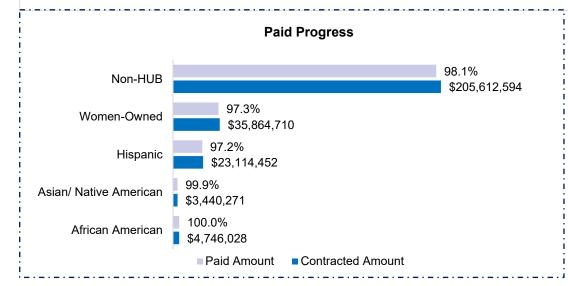






## **2013 BOND PROGRAM – CONSTRUCTION: THROUGH MARCH 2021**


Category	Contracted Amount (\$)	HUB % Contracted	Paid Amount (\$)	Paid Progress	Paid Participation	HUB Goal
African American	4,746,028	1.7%	4,746,028	100.0%	1.8%	1.7%
Asian/Native American	3,440,271	1.3%	3,437,048	99.9%	1.3%	1.9%
Hispanic	23,114,452	8.5%	22,457,549	97.2%	8.4%	8.1%
Women-Owned	35,864,710	13.1%	34,905,266	97.3%	13.0%	10.2%
HUB Total	67,283,094	24.7%	65,838,296	97.9%	24.5%	21.9%
Non-HUB	205,612,594	75.4%	202,030,258	98.1%		
Total	272,778,271		267,576,148			





## 2017 BOND PROGRAM - ARCHITECT/ ENGINEERING: THROUGH MARCH 2021

Category	Contracted Amount (\$)	HUB % Contracted	Paid Amount (\$)	Paid Progress	Paid Participation	HUB Goal
African American	3,726,549	6.1%	3,531,416	94.8%	6.8%	1.9%
Asian/Native American	5,873,060	9.6%	5,306,363	90.4%	10.2%	7.4%
Hispanic	8,357,837	13.7%	7,502,952	89.8%	14.5%	9.4%
Women-Owned	7,466,508	12.3%	6,434,673	86.2%	12.4%	9.8%
HUB Total	25,423,954	41.8%	22,775,406	89.6%	44.0%	28.5%
Non-HUB	35,439,520	58.2%	29,037,976	81.9%		
Total	60,863,474		51,813,383			







## **2017 BOND PROGRAM – CONSTRUCTION: THROUGH MARCH 2021**

Category	Contracted Amount (\$)	HUB % Contracted	Paid Amount (\$)	Paid Progress	Paid Participation	HUB Goal
African American	5,195,948	0.8%	5,009,017	96.4%	1.3%	1.7%
Asian/Native American	3,059,814	0.5%	1,247,939	40.8%	0.3%	1.9%
Hispanic	21,217,275	3.3%	15,070,351	71.0%	3.5%	8.1%
Women-Owned	72,548,612	11.3%	61,970,787	85.4%	14.3%	10.2%
HUB Total	102,021,651	15.9%	83,298,096	81.6%	19.2%	21.9%
Non-HUB	538,743,206	84.1%	349,513,234	64.9%		
Total	640,764,857		432,811,330		_	



